

CAME OVERVIEW

Cards in **The Dead Eye** represent **Encounters** that can have one of two **Outcomes**: Good or Bad.

A Good Outcome is triggered by a buildup of valuable **Juice**, while a Bad Outcome is triggered by a buildup of dangerous **Heat**. Once an Outcome triggers, your Heat or Juice level drops.

Your starting deck includes 6 Encounters with **Juice** and 6 Encounters with **Heat**, plus 2 special **Event** cards.

As you play through the deck, some of these Encounters will trigger; while others will fuel your Heat and Juice levels.

Some Outcomes may cause you to lose resources to the discard pile. while others will allow you to **acquire** the card removing it from the deck.



CAME OSJECTIVE

The game is played in a series of "runs". The object of a run is to reach Safe Hvn. To do this, you will need to acquire Distance (points), which will allow you to unlock and target new Destinations. One of these Destinations will offer Safe Hvn. The object of the game is to reach the final Safe Hvn and escape the Dead Eye before your resources have run out.

There are 5 types of Encounter:

A Distance Encounter rewards Distance points (A) when acquired.



A Delay Encounter penalizes your Distance points total (b) when acquired.

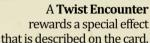
A **Safe Hvn Encounter** rewards **Safe Hvn** It is a special kind

of encounter that only occurs on a **Destination** card.



A Parts
Encounter
rewards a
useful item when

acquired. These items have special **power** (*D*) when used.



3





In addition to the Encounters, there are 2 special Events:

Rest will allow you to activate all your acquired Parts, while **Tox** is a slow clock of doom that wears away your Strength each time you cycle through the deck.

The state of the s



MOW TO PLAY

In **The Dead Eye**, you determine which card you face by drawing cards one at a time from the deck until you either choose to face the Encounter shown on the card or it triggers by itself and hence cannot be Evaded.

TURN OVERVIEW

1 DESTINATION.

Check if the **reveal** condition of the topmost Destination card is met.

If so, reveal the Destination and add it to the Target Zone .

Repeat if the reveal condition of the next Destination card is met, and so on.

2 ENCOUNTER.

Check if the **Encounter slot** is empty.

If so, fill the Encounter slot either with a Destination, or with the next card from the draw deck.

3 OUTCOME.

Check if there is an Outcome.

Bad Outcomes take priority over Good Outcomes.

- a. If there is an Outcome, resolve the Outcome. This may cause the current Run to succeed or fail. .
- b. If there is no Outcome, choose to either:
 - Evade the Encounter (by returning it to the Target Zone if it is a Destination, or by adding it to the Heat or Juice icon stack).
 - **Face** the Encounter and add the next card from the draw deck to the Heat or Juice icon stack.

At any of the points marked \wp , you may use Partz.

At the points marked •, an **Event** card may be drawn. When you draw an Event card, place it in the Encounter slot, on top of any Encounter card that might be there already. •. Resolve the Event or postpone it. When the Event is resolved, discard it.

When you need to draw a card and the **draw deck is empty**, shuffle the discard pile to form a new draw deck.

1. DESTINATION

Check if the **reveal condition** (a) of the topmost **Destination** card is met.

If so, reveal the **Destination** and add it to the **Target Zone**. Repeat this step if the reveal condition of the next topmost Destination card is met, and so on.



Start of the game:
The topmost Destination
card reveal condition
states, "No Distance".
As this is the start of the
run and you have
acquired no Distance,
reveal the "Rek"
Destination and add it
to the Target Zone.

2. ENCOUNTER

Check if the **Encounter slot** is empty (3).

If so, fill the Encounter slot with a **Destination** or with the **next card** from the draw deck.



Every Destination has a **Distance Requirement**. This is the minimum **Distance** that must be reached before you can choose to target the Destination.





First game example:
The Distance Requirement for
the Rek is 2. As you have not
reached 2 Distance you
cannot target the Rek.
Fill the Encounter slot with
top card of the draw deck.



3. OUTCOME.

Check if there is an **Outcome**.

A Bad Outcome will take priority over a Good Outcome.

- a. If there is an Outcome, resolve the Outcome. This may cause the current **run** to succeed or fail.
- b. If there is no Outcome, choose to **Evade the Encounter** (by returning it to Target Zone if it is a Destination or by adding it to the Heat or Juice stack), or choose to **Face the Encounter** by drawing the next card from the draw deck.

Compare the amount of **Heat** in the Heat stack (A) to the number of icons on the upper left-hand side of the Encounter (B).

If Heat is equal to our greater than the number of icons, there is a Bad Outcome.



Compare the amount of **Juice** in the Juice stack **(***C***)** to the number of icons on the upper right-hand side of the Encounter ②.

If Juice is equal to our greater than the number of icons, there is a Good Outcome.

BAD OUTCOME

First, resolve each icon from top to bottom. There are two types of icons:



Discard Heat.

Remove a card from the Heat stack and place it in the discard pile.





Postpone Heat.

Remove a card from the Heat stack and return it to the bottom of your draw deck.



Then, resolve any **Bad Effects** (E). (See *Card Effects* on page 14) Finally, if the Encounter is not acquired via a card effect, either return it to Target Zone (if it is a Destination), or place the card in the discard pile.

If any Heat remains in the Heat stack, leave it there.

GOOD OUTCOME

First, resolve each icon from top to bottom. There are two types of icons:



Discard Juice.

Remove a card from the Juice stack and place it in the discard pile.







Postpone Juice.

Remove a card from the **Juice stack and** return it to the bottom of your draw deck.



Then, resolve any **Good Effects** (See *Card Effects* on page 14) Finally, if the Encounter is not acquired via a card effect, either return it to Target Zone (if it is a Destination), or place the card in the discard pile.

If any Juice remain in the Juice stack, leave it there.

If there was no Outcome, you may choose to **Evade the Encounter,** by returning the card to the Target Zone if it is a Destination (a), or add the card to the Heat or Juice stack (b).

Note: Destinations can only be in the Target Zone, the Encounter slot, the Rig or the Distance stack; they are never added to the draw deck or discard pile. If a Destination would be placed in the draw deck or discard pile, return it to Target Zone.



If you choose to **Face the Encounter**, draw the next card from the deck and add it to the Heat or Juice icon stack depending on the icon shown on the card.



USE PARTZ

You may **use** the **power** ① on any of your **Partz** that are **activated**. After using the power, the Part is **deactivated** and the card is turned side-ways ②.

Partz are always acquired **deactivated** unless stated otherwise. Partz must be **activated** in order to be used. (see *Events* below)





Part is activated and ready to use.

Example: A Good Outcome with the Bot results in you acquiring Laz. Laz is acquired deactivated. Once activated, Laz can be used to discard one Heat from the Heat stack. When used, Laz is again deactivated.

EVENTS

There are two important **Event cards** in your deck - **Rest** and **Tox**. When you draw an Event card, place it in the Encounter slot, on top of any Encounter card that might be there already. Resolve the Event or postpone it. When the Event is resolved, discard it.

The **Rest** Event allows you to **activate** all your deactivated Partz, turning the cards to their correct orientation. If you have no Partz to activate you ignore the Event. *Unless your deck is empty,* you may postpone the Rest Event before it effect triggers by discarding Hope.



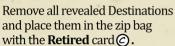
The **Tox** Event is the slow portent of doom!
Every time you draw Tox will need to discard a Strength resource. *Unless your deck is empty*, you may instead postpone the Tox event before it triggers by discarding Juice.

10

END OF THE SUN

SUCCEED IN THE RUN

When you acquire a Destination card with **Safe Havn** you **succeed in the run.**





If you are required to discard a Strength or Hope card and are unable to do so, you **fail in the run.**

Return all the revealed Destinations from the **current run** (a) to the top of the Destinations deck with the lowest numbered card at the top of the deck (b).

PREPARE THE NEXT RUN

Separate the 5 Strength, 5 Hope and 14 Core cards into their respective decks. (Any excess cards added via effects are randomly removed and returned to the zip bag with **Reserves** card.)

Shuffle your Strength and Hope piles and remove one Strength and one Hope card.

Place the removed cards unseen in the zip bag with the **Retired** card. (Retired cards will not be used again until you reset the game.)

Add one Strength and one Hope card to your Strength and Hope piles from the un-used cards in the zip bag with the **Reserves** card ②.

Shuffle the Strength and Hope piles. Shuffle your 14 core cards.

Start the next run or save the game.







SAVING THE GAME

If you decide not to continue the game immediately, you can save your game by placing your 14 core cards, 5 Strength and 5 Hope cards, and the remaining Destination deck, in the zip bag containing the **Saved** card. When you next play, follow Set-up on page 4 using these cards.



CAME END

When acquire a card with **Safe Havn** and the **Destination deck is depleted,** you have successfully escaped the Dead Eye and **won the game.**

If you are unable to add a new Strength and Hope card from the reserves when you prepare for the next run, you permanently succumb to the Tox and lose the game.



RESET THE GAME

Removing all cards from all zip bags and separate cards into their respective backs.

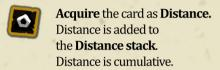
Arrange the Destination deck in order with the lowest number card on the top of the deck.

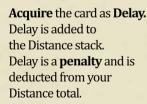
Shuffle the 12 Strength cards, 12 Hope cards and 14 Core cards. Proceed with *Set-up* (see page 4).



CARD EFFECTS













Furtha stack





Used Part



Lose Hope. Discard a Hope card from the Hope pile, turning the card face-up and adding it to the discard pile. If you are unable to do so, you **fail in the run.**

Tip: The reverse of a card with Hope will include Juice (a). Pay attention to the top of your deck to anticipate the next outcome



Lose Strength. Discard a Strength card from the Strength pile, turning the card face-up and adding it to the discard pile. If you are unable to do so, you fail in the run.

Tip: The reverse of a card with Strength will include Heat (a). Pay attention to the top of your deck to anticipate the next outcome.



Lose Distance. Discard Distance from your Distance stack.
You cannot choose to discard Delay. If you have no Distance ignore the effect.



Lose a Part. Discard a Part card from the Rig.



Deactivate a Part. Deactivate a Part, turning it sideways. If you have no activated Parts, ignore the effect.



Activate a Part. Activate a Part that is deactivated, turning it to its vertical orientation. If you have no deactivated Parts, ignore the effect.



Special effect. Refer to text in the bottom center of the card.



Repeat effect (until unable to repeat.) (e.g. Deactivate *all* Parts.)

4

The Encounter slot is empty. You have a choice to fill it with a revealed Destination or the next card from the draw deck. The Target Requirement for the revealed Rek is 2 (a) but you have no Points, so the Encounter at the Rek may not be targeted. You turn over the first card of the draw deck and add it to the Encounter slot as a new Encounter.

The Encounter with Gap has a Heat threshold of 1 (A). Your Heat level is currently 0 (3). Therefore, there is no Bad Outcome. The Juice threshold is 2 (a) and Juice level is 1 (a). Therefore there is no Good Outcome. As there is no Outcome, you have the choice to Evade or Face the Encounter. You decide to Face the Encounter as a Good Outcome will be worth 1 Point - you need to to reach at least 2 points in order to target the Encounter at the Rek destination and acquire the Map. Press on Pilarm!



You turn over the next card in the deck. As you are now facing an Encounter, the drawn card is added to an icon stack. The card has a Juice icon, so is added to the Juice icon stack. The Heat threshold is 1 and the Heat level of 0. There is no Bad Outcome. The Juice threshold is 2 to a Juice level of $1(\hat{\mathbf{E}})$. There is no Good Outcome. As there is no Outcome, you have the option to Evade or Face the Encounter. If you draw Heat there will be a Bad Outcome and you will lose one Strength 🔀 , but if you draw Juice a Good Outcome will reward 1 Point Pedal to the gas, Pilgrm!





You turn over the next card in the deck. It has a Juice icon so is added to the Juice icon stack. The Heat threshold is 1 and the Heat level of 0. There is no Bad Outcome. The Juice threshold is 2 and the Juice level is 2 (F). There is a Good Outcome! The good outcome is resolved from top to bottom on the right-hand side of the card. First, one Juice from the stack is discarded 💎 .Then, one Juice from the stack is postponed 🕎 and returned to the bottom of your draw deck. Lastly, the good effect on the bottom right of the card is resolved - the card is acquired and added to the Furtha stack and is worth 1 Distance point 🐽.







The Encounter slot is empty. You have a choice to target a revealed Destination or the next card from the draw deck.

The Target Requirement for the revealed Rek destination is 2 (a) but you have only 1 Point, so the Encounter at the Rek may not be targeted as your next Encounter.

You draw the next card from the draw deck. It is the Tox event. This card is not added to your Encounter slot but resolved immediatley. You must lose one Strength 🔀 to the discard pile. You could instead choose to postpone this event by returning one Juice the bottom of the deck 😪 . As you do not have any Juice in the Juice stack, this option is not available.





17 16



APPENDIX

Activate. Turn a de-activated Partz card 90 degrees counter-clockwise. The card is now ready to use.

Cax. Part. If there are less than three cards left you may only scan as many as remain. The scanned cards go back in the same order.

Holo. Part. This power can be used to recycle the current Encounter card or the Event card (Tox or Rest).

Postpone. Place a card on the bottom of the draw deck.

Rek. Destination. Trigger: There are no Heat trigger icons on this card. All Heat icons accumulate. Only Juice triggers.

Run. The game is divided into a series of "runs". The game can be saved between runs. A player has seven attempts to complete three succesful runs in order to win the game.


Scan. Look at the front and back of a card.

SORTING AND SHUFFLING CONSIDERATIONS

Unlike most games, cards with non-identical backs can be shuffled into the same deck in this game. The backs of the cards carry a clue on what is coming up next mechanically. (eg. a Strength symbol on the back of the card will tell you that the Encounter of the reverse has a Heat icon.) When shuffling the deck, all Hope, Strength and Core cards in the discard pile are shuffled together.

It is not permitted during the game to scan the back of cards other than the top card of the draw deck, unless allowed by a card effect.

When shuffling the discard pile to form a new draw deck, it is encouraged that you do not pay attention to the back of the cards.





INSPIRATION

The Dead Eye is a tribute to the past works of the many artists and worlds. They are credited here both for the inspiration and as suggestions for those who wish to explore the genre further. In no particular order, this creative work draws inspiration amongst others, George Miller's "Mad Max", Frank Herbert's "Dune", Alejandro Jodorowsky's "Dune",

Sergio Leone's "The Good, The Bad and The Ugly", Alan Grant and Mike McMahon's "The Last American", Ridley Scott's "Alien" and "Blade Runner", Fleetway's "2000AD", Wayne Reynold's "Dungeons and Dragons Dark Sun", Hunter S. Thompson "Fear and Loathing in Las Vegas", Naughty Dog's "The Last of Us", Pierre Boulle's "The Planet of the Apes", Cormac McCarthy's "The Road" and "Blood Meridian", Tim Winton's "The Shepherd's Hut", Nick Cave's "The Proposition", David Michôd's "The Rover"

PRODUCTION

Art and graphic design: Rob van Zyl Game design: Simon McGregor

Writing: Rob van Zyl, Simon McGregor, John Dunning

Proofing: Chris Marling, Nate Roeder, Robert van Zyl, Simon McGregor,

Playtesting: Adhil Patel, Chris Marling, Andrew Klein, Greg-cheetham Slade, Simeon Peerutin, Marc Yunnie, David Constantaris, Jonathan Maingaard, Josh Hansen Margaret McKenzie, Dylan Posthumous

Kickstarter executive backer: tbc. tbc, tbc,

Produced by Rob van Zyl.

Thank you to friends, family and all our fans for helping in the creation of the world of the Dead Eye.

First Edition English (2020) Pleasant Company Studios (Pty) Ltd



TURN OVERVIEW

1 Story.

Check if the **reveal** condition of the topmost **Destination** is met. If so, **reveal** the Destination and add it to the **Target Zone**. Repeat if the reveal condition of the next card is met.

2 Encounter.

Check if the **Encounter slot** is empty.

If so, fill the Encounter slot, either with a **Destination**, or with the next card from the **draw deck**.

3 Outcome.

Check for an Outcome.

Bad Outcomes take priority over Good Outcomes.

- a. If so, resolve the Outcome. This may cause the current run to succeed or fail. 🔑
- b. If no Outcome triggers, choose to Evade the Encounter (by returning it to the Target Zone if it is a Destination, or adding it to an icon stack), or Face the Encounter by adding the next card from the deck to an icon stack.

At any of the points marked [🔑], you may use Partz.

At the points marked [], an **Event** card may be drawn. When you draw an Event card, place it in the Encounter slot, on top of any Encounter card that might be there already. Resolve the Event or postpone it, before you proceed any further with your Encounters. When an Event is resolved, discard it.

When you need to draw a card and the **draw deck is empty**, shuffle the discard pile to form a new draw deck

When you acquire a Destination with **Safe Havn** you have **succeeded in the run**.

If are required to discard a Hope or Strength resource and are unable to do so, you have **failed the run**.

When you acquire a Destination with Safe Havn and their are no more cards in the Story deck, you have **won the game.**