CULTEVATE **







HOW TO PLAY VIDEO



INTRODUCTION

You are a cult leader working to fill your compound with followers who can help you carry out your cult's agenda. As you cultivate various types of recruits, their unique skills will gain your cult powers to help you fulfill your agenda. But watch out! If you are becoming too powerful, rival cult leaders may try to sabotage you or convert the followers you can't keep in line. You might also garner unwanted attention and be subjected to an undercover investigation at any time. Investigators can be bribed to leave your cult if you are willing to give up followers. At times you may find that some of your followers are not so helpful. You may need to let them go to make room in your compound for followers who can better serve your agenda. Persuade the right followers, outwit your foes, and rise above the rest.

OBJECTIVE

Score the most points by filling your compound with followers, fulfilling agendas, and avoiding investigators.

CONTENTS

5 Double-Sided Compound Boards	91 Follower Meeples	5 Marker Cubes
74 Playing Cards	5 Character Agenda Mats	1 Score Pad

GAME SETUP

Follow the steps below before you begin the game.


- 1. Randomly deal out a double-sided compound board to each player.
- 2. The player who gathered the group together goes first. Starting with the first player and proceeding clockwise, players will each choose a character agenda mat and choose ONE of the three agendas they want to attempt for the game. Players will mark their chosen agenda with their marker cube.
- 3. After selecting your agenda, review both sides of your compound board to determine which side you want to play on. Powers are the same on all boards, but you will want to determine which type of followers you want to collect that won't compete against your agenda.
- 4. Remove the FIVE Undercover Investigation cards from the playing deck, then shuffle the remaining cards and deal FOUR to each player. After the cards are dealt, add THREE Undercover Investigation cards to the deck and shuffle again. For a more challenging game, use FOUR or FIVE Undercover Investigation cards instead of THREE. Place the playing deck face down in the middle of the playing area to create a draw pile.
- 5. Place follower meeples in the playing area where all players can reach. For a 5-player game use all 91 meeples. For a 4-player setup remove TWO of each color (not including investigators) and for a 2-player or 3-player setup remove FOUR of each color (Not including investigators).

INVESTIGATOR INSIGHTS

Watch which agenda your opponents choose before selecting yours. For an easier game select an agenda that will allow you to avoid competing for followers of the same color, or for competitive players, select a similar color agenda to create a challenge!



GAME SETUP DIAGRAM



A Investigator	Compound Board
B Follower Supply	🕞 Agenda Mat
C Playing Deck	G Marker Cube
Discard Area	

PLAYING THE GAME

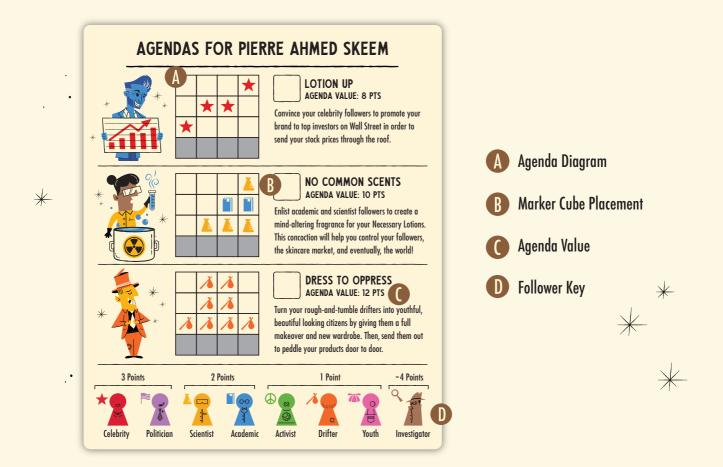
On a player's turn, the player will choose ONE of the following actions:

- PLAY A CARD from their hand, then draw a replacement card to replenish their hand. Example: This card allows you to gain one Academic follower from the supply.
- DISCARD any number of cards, then draw an equal number of new cards to replenish their hand.
- MAKE AN EXCHANGE following the exchange rules (See Follower Exchanges on page 6).

If there are no cards in the draw pile, shuffle the discard pile to replenish it. When drawing multiple cards from the draw pile be sure to draw them 1 at a time. This is important for cases where a player draws both an *Undercover Investigation* and a *Political Influence* card (See Special Card References on page 8).


CHARACTER AGENDAS

Any player who has their agenda completed when the game ends earns bonus points as indicated on the card. An agenda is accomplished by placing specific types of followers in a player's compound to match the pattern selected on their character agenda mat. A player may only work toward accomplishing ONE agenda during a game. When an agenda is completed during game play, it can still be lost through stealing, exchanges, swaps, or switches.



FOLLOWERS

A player is limited to only a finite number of followers they can recruit. If the followers a player wants have already joined an opponent's cult, they will need to convert them or force a deal with another cult leader. A player can also make exchanges to get the followers they need if they don't draw the right cards!

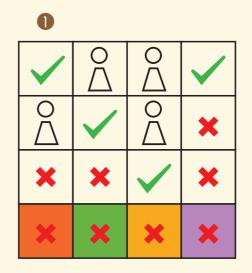


4

FOLLOWER PLACEMENT

Followers must always be added to compounds starting in the TOP ROW and moving downward through the compound. Followers may be placed in any column as long as they are ALWAYS placed in the top-most empty square in the column. In some cases, exchanges or steals may result in an empty space with followers already placed below it. A player must ALWAYS refill the top-most empty space before continuing down the column.

If a follower is stolen or exchanged away, the top-most available space must be filled before continuing down that column.

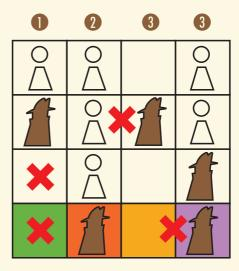


INVESTIGATORS

While cultivating followers, a player may gain unwanted investigators in their compounds. Investigators are undercover in your cult, so they ARE considered followers. These investigators stop any followers, including other investigators, from being placed BELOW them. Investigators can be placed on ANY space no matter the color, however, they must still be placed in the top-most available space in a column. There is no limit to the number of investigators a player can have in their compound. Investigators remaining in a player's compound at the end of the game are each worth -4 points.

Examples:

- The investigator stops any followers from being placed below it until it has been removed from the compound.
- 2) Investigators can be placed in any space, no matter the color.
- This move is INVALID. Investigators must still be placed in the top-most available space.
- This move is INVALID. An investigator cannot be placed below another investigator.



REMOVING INVESTIGATORS

Investigators can be removed from a player's compound by performing The following actions:

EXCHANGE

Giving up 4 points worth of followers to remove an investigator from the compound (*Blackmail* power can lower this to 2 points).

CARDS

Playing the cards *Sabotage a Rival* or *Force a Deal* to move investigators to an opponent's compound. (*Assign a New Task* can also help to move investigators within a player's own compound.)

FOLLOWER EXCHANGES

As an action, a player may choose to exchange followers from their compound with followers from the supply. After an exchange is made, acquired followers must be placed in the player's compound following normal placement rules. Only one exchange may be made per turn, unless the Manipulate power has been activated (See Powers on page 7). There are 4 types of exchanges as follows:

ONE FOR ONE

Exchange ONE follower from your compound for ONE follower of a different type of equal point value.

ONE FOR MULTIPLE

Exchange ONE follower from your compound for any combination of followers equaling the same point value.

MULTIPLE FOR ONE

Exchange any combination of followers from your compound for ONE follower of equal point value.

REMOVE INVESTIGATOR

Exchange any combination of followers equal to FOUR points from your compound to remove an investigator. Both the followers and investigator are removed in this type of exchange.

There may be times that you may want to make a One for Multiple exchange where you are unable to gain back an equal value of points. This is allowed. For example, exchanging a 3 point Celebrity and only gaining a 2 point scientist because there are no 1 point followers left in the supply.

INVESTIGATOR INSIGHTS

Making exchanges can help you fulfill your agenda or fill color-specific spaces when you are struggling to gain the right type of followers. Exchanges can also help you remove investigators to avoid negative points at the end of the game.



Example: 2 1 1 = -1
vou are unable to gain back an equal v gaining a 2 point scientist because

Example: $\overline{2} = \overline{2}$

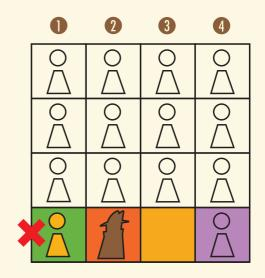
Example: $\overline{3} = 2$

Example:

LOCKED SPACES

Each compound board has 4 colored spaces in the bottom row. These spaces allow a player to gain powers to help them fill their compound and accomplish their agenda. Only followers matching the color/symbol of the space may be placed in the bottom row with the exception of the investigator, which may be placed in any space. Once a follower of the correct color is placed in a colored space it is locked in and cannot be moved by any player including the player who placed it. When a player fills a locked space, the corresponding power is immediately in effect and cannot be lost. An investigator in a locked space does not allow powers to be in effect and can still be moved.

- This move is INVALID. The follower placed in the locked space must always match the color of the space they are on.
- An investigator in a locked space does not allow the power to be in effect, and it can still be moved.
- There is no follower in the locked space. The power is not in effect.
- The column is filled, and the correct type of follower is in the locked space. The column's power is active and the follower in the locked space may not be moved.



POWERS

Powers are listed on compound boards under their corresponding locked space. Powers are used on a player's turn as part of their action. Powers immediately take effect when a locked space is filled (Locked spaces with investigators are not considered filled). Powers can never be lost.

HIJACK

If this space is filled at the end of the game, the player adds 2 additional bonus points to their score.

MANIPULATE

On their turn, a player with this power may make up to 2 exchanges per turn. This does not allow a player to take 2 different actions per turn. You may only make another exchange if you have already made an exchange.

MASTERMIND

When this power is gained, immediately draw an additional card to increase your hand size from 4 cards to 5.

BLACKMAIL

When making an exchange to remove an investigator from their compound, a player with this power only needs to remove 2 points worth of followers rather than 4 points.

INVESTIGATOR INSIGHTS

Your power is in effect IMMEDIATELY when a locked spaced becomes filled. For example, if you use an exchange to fill the *Manipulate* locked space, you gain that power immediately, and can perform a second exchange that same turn.



ENDING THE GAME

When a player fills all spaces in their 4x4 compound, they finish the game and all other players take 1 final turn. Moves made on the final round may NOT affect players who have filled their compound (A player's compound is not considered filled if there are any investigators on it). If playing a card on your final turn, you DO NOT draw a new card to replenish your hand.

SCORING

All players add their scores after the final player has completed their turn. When calculating scores:

- Add up point values of followers cultivated. Subtract 4 points for each investigator in your compound.
- Add bonus points earned from a completed agenda.
- Add bonus points earned from a filled Hijack column.
- All players who completely fill their compound earn 5 bonus points.

The player with the most points wins the game. In the case of a tie, the player with the most followers in their compound wins. If there is still a tie, players share the victory.

SPECIAL CARD REFERENCES

UNDERCOVER INVESTIGATION

A player who draws this must IMMEDIATELY place an investigator in their compound. The Undercover Investigation card is then discarded and the player draws a new card to replenish their hand. If there are no valid spaces to place an investigator, simply discard this card. You may choose the number of Undercover Investigation cards you add each game based on how difficult/long you want the game to be. Three for a standard game, four or five for a more challenging game.

SABOTAGE A RIVAL

Move an investigator from ANY compound to another player's compound. If no players have investigators in their compound, *Sabotage a Rival* cannot be used.

USE POLITICAL INFLUENCE

A player can play this card at ANY time to block ANY card including other *Use Political Influence* cards and *Undercover Investigation* cards. The blocked card is immediately cancelled, then discarded. The player draws a new card to replenish their hand after using a block. Play continues in normal order. You cannot block an exchange or discard action – only cards.



CONVERT A FOLLOWER

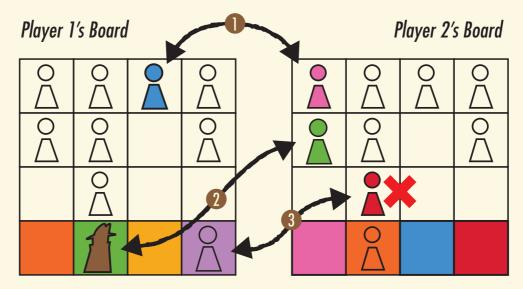
A player steals ANY follower from an opponent's compound. This card can be helpful for getting followers needed for your agenda when they are not available in the supply.

FORCE A DEAL

A player swaps ONE of your followers with ANY follower of your choice from another player's compound. Swapped pieces must occupy the same space each was taken from (Rules for color specific spaces must still be followed).







• Followers are swapped, filling each other's spots.

Investigators are considered followers, and may be swapped. However, you may NOT swap a follower out of a locked space, UNLESS it is an investigator.

3 This move is INVALID because player 1's follower is in a locked space, and therefore cannot be moved.

INVESTIGATOR INSIGHTS

You can play your *Use Political Influence* card to block other players' cards, even when their action doesn't affect you. You can also play it to stop *Undercover Investigation* cards you draw.

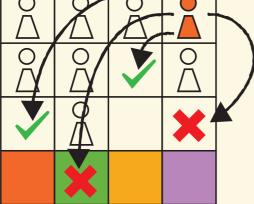


ASSIGN A NEW TASK

A player moves a placed follower to an empty space or switches spaces of 2 followers within the same compound. Once a follower is picked up to move to a new space, its space is considered empty, and the player must continue to fill columns from the top row down. This card may be used in a player's own compound or in an opponent's compound.

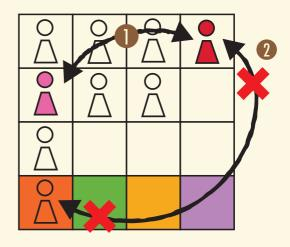


Moving to Open Space Examples:



- The orange Follower moves to the top-most available spot in the first column.
- 2 This move is INVALID because followers placed in the locked space must match the color of the space they are placed on.
- 3 The orange follower moves to the top-most available spot in the third column.
- This move is INVALID because the space the follower is taken from then becomes the top-most available spot in that column.

Swapping Follower Placement Examples:



- Followers are switched, filling each other's spaces.
- 2 This move is INVALID because followers placed in the locked spaces must match the color they are placed in.

INVESTIGATOR INSIGHTS

The Assign A New Task card can be helpful to deter an opponent from fulfilling their agenda or filling a column.



ACKNOWLEDGEMENTS

Thank you to everyone who helped us make our first game come to fruition! We couldn't have done it without all of you! -The Pops & Bejou Crew

SPECIAL THANKS to Marcus Almanza, Henry Beach, Kylie Bengston, Michaela Erlendson, Steph Forbord, Justin Foss, Kennedy Foss, Tracy Foss, Ally Hatcher, Dan Kezar, Danny Kvale, Ralf Mehnert-Meland, Ben Paul, Annie Prafcke, Chris Raguse, Ryan Raguse, Brooke Rambow, Alan Repak, Bobbi Sells, Brie Sells, Cami Sells, Mariah Sorby, Erin Winters, Andrew Winterfeldt

Vanessa Agnes Nathan Almen Alyssa Anderson **Devin Anderson** Harper Atchison **Kyle Baranko Faught** Loren Baranko Faught Erika Beseler Thompson Joel Beseler Thompson **Carrie Booth** Dirk Booth Nick Booth **Teddy Booth** Vance Booth Katie Bruender **Kyle Bruender** Nate Bruender Jen Burgard Becca Busse Matt Busser Ian Carlstrom Tevyn Charney **Catlyn Christie Desiree Clark** Laura Dahl Stephen Dahl Andrew Davidson Isabel Devriendt Jennifer Doerfler Sarah Doerfler Talli Dufresne Alexia Engels **Michael Engels** Jaiden Erlendson James Farrenkopf

Toby Farrenkopf Shelly Fink **Neil Foss** Evan Gibbs Anna Granlund Hogan Haas Laura Hager Kyle Hagler Michael Hanson Ellie Hayden Ning Hill Jordann Hoernemann Anja Hogan Tyrza Hoines Bridget Hoolihan Kara Iliff Sophie Irion Josh Isaacson Katherine Isaacson Nelson Isaacson Joe Janes Deon Johnson Sarah Johnson **Nicole Jurrens** Naiya Karl Hadleigh Kezar Patrick Knutson Hannah Konrad-Huttner Jacob Konrad-Huttner Jess Lee **Christine Lieffring** Ellen Lieffring **Evelyn Lieffring** Steve Lieffring **Filip Lindlof**

Jordan Maahs Joe Masek Josh Masek Mel Masek Ephraim McCormick **Elizabeth McGathey** Emma McIntyre Elizabeth Meyer **Mean Meyers Molly Mikkelson** Berto Moncera **Brooke Newman** Lydia Nicholson Norman Nicholson Darby Njos Tanner Palm **Andrew Parsons** Matt Pearson **Carol Prafcke** Ellie Prafcke Keanu Quinones Donna Radtke James Radtke Lee Radtke Neal Radtke Devon Rahn **Nick Reinke** Annie Rodriguez Alex Rueschhoff Tommy Saypativath **Brandon Schaner** Zach Schmeiss Ariel Schwarzrock Jeremy Schwarzrock Alex Seigel

Casey Seigel Eric Seigel Kori Sells Nate Sharp Jade Sheriff Leigh Ann Skurupey Martin Soederhamn Kayla Sorum Maggie Squyer **Carmen Steuk Rachel Subart** Hannah Tangen Sonja Thompson Noah Toews Chris Tom Kari Trembath Kit Valley Rebecca Vastag Tyler Vastag AmiJo Wadena Kassandra Wadena Lynda Wadena Joey Wagner Lindsey Wagner Mariah Wanzek Maria Warhol **Brandon Weatherz** Tia Weatherz **Rye Weets** James Wiersum John Winterfeldt Carvn Woodstead **Grace Woodstead** Kendra Woodstead

CULTAVATE

THANK YOU TO OUR GAME REVIEWERS:

INSTAGRAM

Justin Ables | @tabletopjables Nick &Mandy Barron | @happymeeples Jessica Benoist-Young | @jessicabenoistyoung Jamin Bingham | @gaminwithjamin Greg Bull | @bullsnboards Kelly Counsell | @geekchic.gamer Diane & Mike Deo | @merry.meeple.peeple

YOUTUBE Andrew Davidson | As Per My Ability

TIKTOK Dianne Strandring | @games.dmax.plays

Game Design: Austin Foss, Jenna Radtke, & Jake Sells Artist: Danny Kvale © 2021 Pops & Bejou LLC All rights reserved for all countries. CULTivate is a trademark of Pops & Bejou LLC. Made in China. Designed in Fargo, ND, USA. www.popsbejou.com

Matthias Gammon | @eviljerkgamer Cameron Johnson | @cammybeplayin Jeff Madigan | @madboardgamer Amanda Miller | @mainstreetmeeple Brandon Putman | @beardedboardgamer Zach Valentin | @left_handed_meeple Brian Wells | @dcboardgaymer

> Questions, suggestions or missing parts? Contact us at info@popsbejou.com

